Public Document Pack



AGENDA PAPERS MARKED TO FOLLOW FOR ACCOUNTS AND AUDIT COMMITTEE

Date: Wednesday, 1 February 2023

Time: 6.30 pm

Place: Committee Rooms 2 and 3, Trafford Town Hall, Talbot Road, Stretford,

M32 0TH

A G E N D A PART I Pages

TREASURY MANAGEMENT ANNUAL STRATEGY REPORT

1 - 34

To receive a report of the Leader of the Council with Executive Portfolio for Finance and Governance & Director of Finance and Systems.

SARA TODD

7.

Chief Executive

Membership of the Committee

Councillors B. Brotherton (Chair), J. Lloyd (Vice-Chair), G. Carter, S. G. Ennis, W. Hassan, R. Thompson, M.P. Whetton, G. Whitham and Platt.

Further Information

For help, advice and information about this meeting please contact:

Stephanie Ferraioli, Governance Officer

Tel: 0161 912 2019

Email: stephanie.ferraioli@trafford.gov.uk

This agenda was issued on **Tuesday, 24 January 2023** by the Legal and Democratic Services Section, Trafford Council, Trafford Town Hall; Talbot Road, Stretford, Manchester, M32 0TH

WEBCASTING

Accounts and Audit Committee - Wednesday, 1 February 2023

This meeting will be filmed for live and / or subsequent broadcast on the Council's YouTube channel https://www.youtube.com/channel/UCjwbIOW5x0NSe38sgFU8bKg
The whole of the meeting will be filmed, except where there are confidential or exempt items.

If you make a representation to the meeting you will be deemed to have consented to being filmed. By entering the body of the Committee Room you are also consenting to being filmed and to the possible use of those images and sound recordings for webcasting and/or training purposes. If you do not wish to have your image captured or if you have any queries regarding webcasting of meetings, please contact the Democratic Services Officer on the above contact number or email democratic.services@trafford.gov.uk

Members of the public may also film or record this meeting. Any person wishing to photograph, film or audio-record a public meeting is requested to inform Democratic Services in order that necessary arrangements can be made for the meeting. Please contact the Democratic Services Officer 48 hours in advance of the meeting if you intend to do this or have any other queries.

Agenda Item 7

TRAFFORD COUNCIL

Report to: Accounts and Audit Committee 1 February 2023

Executive and Council 15 February 2023

Report for: Decision

Report of: The Executive Member for Finance and Governance and the

Director of Finance and Systems

Report Title

TREASURY MANAGEMENT STRATEGY 2023/24 - 2025/26

Summary

This report outlines the:-

- strategy to be implemented during this period for investments and borrowing,
- outlook for interest rates,
- management of associated risks,
- policy to be adopted on Minimum Revenue Provision (MRP) and
- Prudential Indicators.

Recommendations

That Accounts & Audit Committee be requested to note and recommend the report to Executive.

That Executive notes the report and recommends that Council approves;

- the Treasury Management Strategy 2023/24 2025/26 including the:
- policy on debt strategy as set out in section 4;
- the updated policy on Minimum Revenue Provision in section 5;
- Investment Strategy as set out in section 6;
- Prudential Indicators and limits including the Authorised Limit (as required by section 3(1) of the Local Government Act 2003), Operational Boundary, Minimum Revenue Provision Statement and Investment criteria as detailed in Appendix 3.

Contact person for access to background papers and further information:

Name: Mark Hughes

Extension: 2072

Background papers: None

Relationship to Corporate Priorities	Value for Money
Relationship to GM Policy or Strategy Framework	Not applicable
Financial	The treasury management strategy will aim to minimise risk to the Council whilst maximising investment interest. The Council's debt position will be administered effectively and any new loans taken will be in-line with that provided for within the Medium Term Financial Plan and Prudential Indicators.
Legal Implications:	Actions are undertaken in accordance with legislation issued by Department for Levelling Up, Housing and Communities (DLUHC) and guidance from Chartered Institute of Public Finance & Accountancy (CIPFA) Prudential Code and the Treasury Management Code of Practice.
Equality/Diversity Implications	All treasury management transactions undertaken by the Council are carried out with institutions with no known direct links to any illegal regimes or which promote the use of forced labour.
Sustainability Implications	The Council, when undertaking any treasury management investment fully supports the ethos of socially responsible investments and will avoid direct investment in institutions with material links to environmentally harmful activities. Opportunities to invest monies in products which both supports sustainable assets and complies with the Council's investment strategy will continue to be explored as and when they become available.
Carbon Reduction	Not directly applicable – See above
Staffing/E-Government/Asset	Not applicable
Management Implications Risk Management Implications	The monitoring and control of risk underpins all treasury management activities and these factors have been incorporated into the systems and procedures for this function which are independently tested on a regular basis. Failure to properly manage and monitor the Council's loans and investments could lead to service failure and a loss of reputation. Whilst no Treasury activity is without risk, the Council's in-house treasury management team continually monitor risks to ensure that security of capital sums is maintained at all times and adverse fluctuations in interest rates are avoided.
Health & Wellbeing Implications	Not applicable
Health and Safety Implications	Not applicable

Executive Summary

This report has been prepared in accordance with the Council's Financial Procedure Rules number 8 and outlines the forecasted treasury management activities for the forthcoming three years. Additional reports are produced during the course of the year informing Members of the preceding financial year actual activities together with a current mid-year update.

Economic position

As a result of the ongoing Russian hostilities in Ukraine and the effect on fuel prices, the global economy has not recovered as was originally expected in 2022. In response to high rates of inflation, the Monetary Policy Committee (MPC) increased the Bank Rate from 0.75%, in March 2022, to 3.5% as at January 2023

In 2023/24, inflation is expected to remain high for the foreseeable future, however is forecast to drop from the 40 year high of 11.1% in October 2022 to the target figure of 2% over the next 18 months. Market forecasters expect the MPC to raise the Base Rate to 4.5% in 2023.

Debt (Section 4)

Any new external borrowing the Council undertakes will be taken to assist in financing the capital borrowing requirement as outlined in the 2023/26 Capital Programme report with all associated costs being contained within the Medium Term Financial Plan.

Debt restructuring exercises will only be undertaken in order to produce revenue savings or reduce overall treasury risk.

MRP (See Section 5 and Appendix 2)

Due to the changes to the financial landscape which the Council is now faced, including recent increases in interest rates and inflationary impacts across all Council service areas, a review of the MRP policy has been deemed appropriate.

It is proposed that the Council switch from an approach of setting aside MRP for both supported and unsupported (prudential) borrowing on an equal instalment basis to an annuity basis, whereby MRP provision starts low then rises in later years. This is a similar principle to how the principal amounts increase under a repayment mortgage.

Further detail can found in Section 5 of this report.

Investments (See Section 6 and Appendix 2)

The Council's investment criteria remains unchanged from that previously adopted of SLY, **S**ecurity of capital first, then **L**iquidity of its cash flows and finally **Y**ields.

Council is required to agree the Investment criteria and this is set out for Member approval at Appendix 3.

Prudential Indicators and limits (Section 8 and Appendix 2)

Council is required to approve a set of Prudential Indicators and limits ensuring its capital expenditure plans and borrowing remain robust, prudent, affordable and sustainable. These are detailed at Appendix 3 for Member approval.

1. Background

- 1.1 The Council is required to operate a balanced budget with cash raised during the year being used to pay for expenditure incurred. A primary part of the treasury management operation is to ensure that the Council's cash is organised in accordance with the relevant professional codes, so that sufficient cash is available to meet service activity with any temporary surplus monies being invested in low risk institutions.
- 1.2 Another function of this service is to ensure that the Council's capital borrowing requirement, the longer-term cash flow planning, is provided for which may involve arranging long or short-term loans or using longer-term cash flow surpluses. In addition to this and when it is financially prudent to do so, any debt previously obtained may be restructured.
- 1.3 The Council's in-house treasury management team will ensure that;
 - all treasury management transactions undertaken comply with the statutory requirements as stipulated within the relevant professional codes and legislation (Local Government Act 2003, CIPFA Prudential Code and Treasury Management Code, MRP Guidance, and DLUHC Investment Guidance, (a brief outline of these frameworks is provided at Appendix 1),
 - sufficient cash is available to meet both service activity and the Council's capital strategy,
 - various periodic cash flows are prepared and maintained accurately using all known information available.
 - where capital plans require, appropriate borrowing facilities are undertaken and
 - when financially prudent any debt previously obtained is restructured.
- 1.4 Treasury management as defined by CIPFA is;
 - "The management of the local authority's investments and cash flows, its banking, money market and capital market transactions; the effective control of the risks associated with those activities; and the pursuit of optimum performance consistent with those risks."
- 1.5 Management of the Treasury function will seek to ensure sufficient funding is in place to cover planned payments or undertaking the investment of temporary surplus funds when available in a secure manner.
- 1.6 Since cash balances generally result from reserves and balances, it is paramount to ensure adequate security of all monies invested is achieved in order to avoid any potential loss of principal which in turn would result in a loss to the General Fund Balance
- 1.7 The scope of investments within the Council's operations now includes both conventional treasury investments, (the placing of residual cash from the Council's functions as covered by this report), and more strategic investments, such as regeneration properties, which are reported and managed through the capital programme. In order to assist with this activity, the Council uses a specialist external advisor.
- 1.8 Whilst any strategic initiatives or loans to third parties will impact on the treasury function, these activities are classed as non-treasury activities, (arising from capital expenditure) and are separate from the day to day treasury management activities. Details of these transactions are shown in Appendix 4 for reference.

- 1.9 Members are required to receive and approve, as a minimum, 3 main treasury reports each year which incorporate a variety of policies, forecasts and actuals as follows;
 - Annual Treasury Strategy (issued February is the most important report and includes):
 - > A MRP policy (this reflects capital expenditure previously financed by borrowing and how the principal element is charged to revenue over time),
 - > The treasury management strategies (how the investments and borrowings are to be organised) including treasury prudential indicators and limits and
 - > An investment strategy (the parameters on how investments are to be managed).
 - Mid-year update (issued November / December this provides an);
 - ➤ update for Members with the progress of the treasury management activities undertaken for the period April to September and
 - opportunity for amending prudential indicators and policies if necessary.
 - Annual outturn (issued June);
 - ➤ this provides details of actual treasury operations undertaken in the previous financial year.
- 1.10 Each of the above 3 reports are scrutinised by the Council's Accounts & Audit Committee before being forwarded onto either Executive or Council for final approval.
- 1.11 This report which has been prepared in accordance with the required statutory regulations and guidance, includes;
 - The current treasury position (section 2);
 - Economic & Interest Rate forecast (section 3)
 - Debt Strategy (section 4)
 - Minimum Revenue Provision (section 5)
 - Investment Strategy (section 6)
 - Investment Risk Benchmarking (section 7)
 - Prudential Indicators (section 8)
 - Related Treasury Issues (section 9)
 - Recommendations (section 10)
 - Appendices.
- 1.12 The Council uses Link Group (LG) as its external treasury management advisors who provide a range of services on treasury matters from the supply of credit ratings to technical support. The Council recognises that there is value in using external providers for this service which is subject to regular reviews.
- 1.13 Whilst the external advisors provide support to the in-house team, the Council will consider all available information when forming an opinion on matters concerning treasury management and acknowledges that the final decision remains with it at all times.
- 1.14 The Council also acknowledges the importance of ensuring that all members and staff involved in the treasury management function receive adequate and relevant training in order to undertake the duties and responsibilities allocated to them. This is further highlighted in the CIPFA Code which requires the responsible officer, the Director of Finance and Systems, ensures that members with responsibility for this task, receive adequate training in treasury management.
- 1.15 The CIPFA Treasury Management Code was updated in September 2021 and from 2023 requires that all staff involved in the Treasury Management function

have the necessary expertise, knowledge and skills to perform their role. In addition board/council members tasked with treasury management responsibilities, including those responsible for scrutiny, have access to training relevant to their needs and those responsibilities.

Regular training is provided to Members of the Accounts and Audit Committee and for reference a member training event was provided on 24th January 2023 by the Council's in-house team and its external advisors LG, as part of the consideration of this annual strategy. Additional training will in future be provided as a precursor to the regular updates at year-end and mid-year.

Continuing attendance at relevant courses / seminars / webinars by staff and members as presented by CIPFA, LG and other suitable professional organisations will be encouraged.

2. Treasury Position

2.1 The Council's investment and debt positions at the beginning of the current financial year and as at 31st December 2022 are listed in the table below;

	31 Marc	h 2022	31 Decem	ber 2022
	Principal	Average Interest	Principal	Average Interest
	£m	Rate %	£m	Rate %
DEBT				
Short term (payable before 31.03.23)				
PWLB	3.9	6.75	3.9	6.75
Market	0.0	0.00	0.0	0.00
Government Loans - Salix	0.2	0.00	0.0	0.00
Sub-total	4.2	6.75	3.9	6.75
Long term (payable after 31.03.23)				
PWLB	282.2	2.39	282.1	2.39
Market	36.0	4.56	36.0	4.56
Government Loans - Salix	0.0	0.00	0.0	0.00
Sub-total	318.2	2.63	318.1	2.64
Total debt	322.4	2.68	322.0	2.69
INVESTMENTS				
Short term(less than 1 year duration)				
- Instant access	30.7	0.52	9.4	3.21
- Call accounts	0.4	0.10	0.4	1.45
- Term deposit	76.2	0.75	69.5	3.23
Sub-total	107.3	0.74	79.3	3.22
Long term (greater than 1 year duration)				
- CCLA	5.7	4.33	4.8	4.07
- Strategic Investment programme (SIP)	17.6	n/a	12.0	n/a
Sub-total	23.3	3.89	16.8	4.07

Total Investments	130.6	1.24	96.1	3.27
-------------------	-------	------	------	------

Information in the above table reflects the;

- level of funds available on a temporary basis for investment purposes which
 fluctuate on a daily basis due to the timing of precept payments, receipt of
 grants and spend progress on the capital programme,
- repayment of monies borrowed and
- value of original monies placed with CCLA was £5m. The fall in value from March 2022 to December 2022, of £0.9m, is representative of a reduction in property values driven, in part, by rising interest rates. Although, capital valuations have shifted down, the rental market is still strong in multiple sectors, and so yields are expected to be less effected.

3. Economic & Interest Rate forecast

- 3.1 As a result of the ongoing Russian hostilities in Ukraine and the effect on fuel prices, the global economy has not recovered as was originally expected in 2022. In response to high rates of inflation, the Monetary Policy Committee (MPC) increased the Bank Rate from 0.75%, in March 2022, to 3.5% as at January 2023.ln 2023/24, inflation is expected to remain high for the foreseeable future, however is forecast to drop from the 40 year high of 11.1% in October 2022.. In order to tackle the continuous upwards trend in inflation over and above the Government's target of 2%, market forecasters expect the MPC to continue raising the Base Rate to a peak of 4.5% in 2023.
- 3.2 LG produce interest rate projections periodically throughout the year and the latest forecasts (December 2022) are shown below for reference;

Average rates	2022-23 Forecast %	2023-24 Forecast %	2024-25 Forecast %	2025-26 Forecast %
Bank Rate	4.25	4.50	3.60	2.50
Investment Rates				
3 month	4.30	4.50	3.60	2.50
1 Year	4.70	4.60	3.70	2.70
PWLB Loan Rates				
5 Year	4.20	4.20	3.70	3.10
25 Year	4.60	4.40	4.10	3.50
50 Year	4.30	4.30	3.80	3.20

- 3.3 The December 2022 Bank Rate of 3.50% is expected to increase further to 4.25% by the end of 2022/23, and continue rising to a peak of 4.50% in 2023/24. Once inflation has been brought under control interest rates are expected to reduce steadily over the period with them forecasted at 2.50% before the end of March 2026.
- 3.4 The Council will continue to adopt a cautious approach to its treasury management activities whilst utilising the information available from both LG and other external sources which may become available during this time.

4. Debt Strategy

4.1 The Council's capital expenditure plans are set out in the Capital Programme report and this provides details of the service activity. The treasury management

function ensures in accordance with the relevant professional codes, that sufficient cash is available to meet this service activity. This will involve both the organisation of the cash flow and where capital plans require, appropriate borrowing facilities.

- 4.2 The underlying need to borrow comes from the Capital Financing Requirement (CFR) which represents the total level of outstanding capital expenditure both historic and current, not yet paid for from either revenue or capital resources. It is essentially a measure of the Council's indebtedness or its underlying borrowing need.
- 4.3 The Council needs to ensure that its debt does not, except in the short term, exceed the total of the CFR in the preceding year plus the estimates going out to 2025/26. Whilst this allows some flexibility for limited early borrowing for future years, it also ensures that borrowing is not undertaken for revenue or speculative purposes. The Director of Finance and Systems can confirm that to date the Council has not exceeded the CFR with its debt.
- 4.4 The CFR is not allowed to rise indefinitely and statutory controls are in place to ensure that capital assets are broadly charged to revenue over the life of the asset with an annual revenue charge, the MRP, being applied to reduce the CFR each year.
- 4.5 Included within the CFR are any other long-term liabilities such as Private Finance Initiative (PFI) schemes and finance leases. Whilst these increase the overall balance of the CFR, the Council's borrowing requirement is not increased as this type of liability includes a borrowing facility by the PFI or lease provider. The Council currently has £3.8m (31 March 2023) liability of such schemes within the CFR which is set to fall to £2.6m by 31 March 2026 as highlighted in the table below:

Other long-term liabilities	2022/23 Estimate £000	2023/24 Estimate £000	2024/25 Estimate £000	2025/26 Estimate £000
Total at 1 April	4,106	3,755	3,380	2,979
Expected repayment	(351)	(375)	(401)	(429)
Total at 31 March	3,755	3,380	2,979	2,550

- 4.6 With effect from April 2024, the International Financial Reporting Standard 16 will require that all Council leases are also included with the CFR. Whilst the compliance of this new accounting requirement will impact on the Council's overall long term liabilities, it is deemed at this stage to be immaterial.
- 4.7 The total of the Council's loans outstanding as at 31 December 2022 totalled £322.0m and a breakdown of this debt is provided for reference in Section 2 above.
- 4.8 The Council holds, as mentioned above £36.0m of Non-PWLB (Market) loans and of these £15.0m are held as variable rates of interest in the form of Lender's Option Borrower's Option (LOBO) loans. With regards to this type of loan, the lender has the option to propose an increase in the interest rate at set dates and should this situation occur then the Council can either accept the new rate or repay the loan at no additional cost. In accordance with the Director of Finance and Systems delegated authority, should an opportunity present itself to repay a LOBO loan then this option will be fully examined to determine whether any financial benefit could be obtained including taking a replacement loan from another lender.

- 4.9 The Council continues, as in previous years, to be in an under-borrowed position which reflects that the CFR balance is greater than the level of external debt and this is in line with the majority of other UK local authorities. This under-borrowed position has arisen from previous and current years annual CFR (borrowing need), not being fully funded with new loans, as cash supporting the Council's reserves, balances and cash flow has been used as a temporary measure.
- 4.10 The policy of avoiding new borrowing by running down spare cash balances has served the Council well over the last few years due to debt interest rates being consistently higher than investment returns, a situation which is forecasted to continue for the foreseeable future. This situation will continue to be carefully monitored to avoid incurring higher borrowing costs in the future when the Council may not be able to avoid new borrowing to finance capital expenditure or the refinancing of maturing debt.
- 4.11 As in line with previous years requirements any new capital projects which are to be funded from borrowing will need to generate sufficient revenue savings in order to be self-financing therefore avoiding any impact on the Council's MTFP.
- 4.12 The Director of Finance and Systems will continue to monitor interest rates and adopt a sensible approach to changing circumstances within the 2023/24 treasury operations before taking on any new debt.
- 4.13 Based on current commitments the table below reflects the level of external debt the Council potentially may have for the period 2022/23 to 2025/26 which is used to part fund its capital programme. In addition, it reflects to the borrowing required to finance the projected future pipeline of schemes for the Council's Strategic Investments;

	2022/23 Estimate £000	2023/24 Estimate £000	2024/25 Estimate £000	2025/26 Estimate £000
Strategic Investment Program	me			
Total at 1 April	162,729	228,770	337,715	404,154
Planned repayments	(141)	(145)	(149)	(154)
Potential New external debt	66,182	109,090	66,588	13,580
Sub-Total at 31 March	228,770	337,715	404,154	417,580
General Capital Programme				
Total at 1 April	159,693	165,031	187,667	199,720
Planned repayments	(4,114)	(4,185)		
Potential New external debt	9,452	26,821	12,053	25,312
Sub-Total at 31 March	165,031	187,667	199,720	225,032
Total Estimated External Debt	393,801	525,382	603,874	642,612

Capital Financing	447,649	579,090	653,122	687,261
Requirement (CFR)				

- 4.14 All interest incurred on the Council's external debt is charged directly to treasury management apart from where it has previously been agreed by Executive for interest incurred on major development schemes i.e. Brown Street Hale to be capitalised.
- 4.15 When any form of borrowing is required to finance the Council's capital expenditure, be this long or short term, consideration will continue to be given to obtaining funds at the most advantegous rates possible at that time, from the following souces:
 - Other local authorities,
 - The Government via the PWLB,
 - Dedicated publicly funded companies e.g. Salix,
 - Financial institutions within the money market (insurance companies, pension funds and banks).
- 4.16 The uptake of new long term debt will be processed in accordance with the Council's approved scheme of delegation and reported to members at the earliest opportunity. Action of this sort will be undertaken in accordance with a number of factors such as affordability, proposed life of the asset, current interest rate projections and advice obtained from the Council's external advisors.
- 4.17 Rescheduling any of the Council's current loans will only be undertaken when it is cost effective to do so taking into account the high early repayment penalty (premium) which will be incurred. This situation will be monitored during the course of the year and in the event any debt rescheduling is done, it will be reported to the Members at the earliest opportunity following its action.
- 4.18 Whilst the Council retains the flexibility to borrow funds in advance of requirement as a result of potential changes to market conditions i.e. a sharp rise in interest rates, it will not borrow more than or in advance of its needs purely in order to profit from the investment of the extra sums borrowed. Any decision to borrow in advance will ensure that funds are taken within the forward approved CFR estimates and that value for money can be demonstrated.
- 4.19 Any borrowing taken by the Director of Finance and Systems in advance of need will be done in accordance with delegated powers and within the constraints stated below;
 - no more than 50% of the expected increase in borrowing need (CFR) over the three year planning period and
 - the Council would not look to borrow more than 12 months in advance of need.
- 4.20 The Council's debt maturity profile is provided at Appendix 2 for reference which also shows, in accordance with the Code of Practice, the potential first date the lending banks could amend the rate of interest for their respective market LOBO loans.
- 4.21 The Council is required to approve;
 - the above debt strategy and
 - as part of the Prudential Indicators and Limits requirement, the limits for external debt in accordance with the Local Government Act 2003, having regard to CIPFA's prudential code before the commencement of each financial year. These limits are detailed at Appendix 2.

5. Minimum Revenue Provision Strategy

5.1. Local Authorities are required by statute to make a charge to their revenue account to provide for the repayment of debt resulting from capital expenditure, known as Minimum Revenue Provision ("MRP").

- 5.2. The Council is required to determine a level of MRP it considers to be prudent, whilst having regard to the MRP Guidance issued by the Ministry of Housing, Communities and Local Government ("MHCLG").
- 5.3. The Guidance provides suggested methods for the calculation of MRP that the DLUHC consider to be prudent, however the Guidance and legislation do not define what is prudent. It is for each Authority to determine a prudent repayment based on its own individual circumstances, considering the medium and long-term financial plans, current budgetary pressures, future capital expenditure plans and funding needs.
- 5.4. The current MRP policy has not been changed apart from a specific update to include the transactions flowing from the Council's Asset Investment Strategy since 2015/16. The changes to the financial landscape which the Council is now faced, including recent increases in interest rates and inflationary impacts across all Council service areas mean it is sensible to review the Policy now.
- 5.5. Any change to the Authority's MRP Policy needs to consider:
 - Its appropriateness and compliance with the MRP guidance.
 - ➤ Affordability, prudence and sustainability with regard to current revenue budgets of the Authority, balanced against deferring costs of future Council Taxpayers.
 - ➤ The Authority's future capital programme in terms of complexity, variability and deliverability.
 - Capital Financing Requirement (CFR) forecasts and the level of borrowing proposed by the Authority in future years.
 - > S151 officer consideration of what constitutes a prudent provision
- 5.6. The main consideration for the MRP policy and referred to in the Guidance is to align the period over which the MRP is made to one that is commensurate with the period over which their capital expenditure provides benefits. Therefore, when considering the broad aim of MRP making a prudent provision, there is scope to recognise the flexibilities which exist in determining an appropriate annual repayment profile and the context of the Authority's current and future financial position.
- 5.7. An authority may also consider that 'prudent' in this context does not necessarily mean the quickest possible repayment period and will also have regard to the prudent financial planning of the authority overall, the flow of benefits from the capital expenditure, and other relevant factors. For example, the MRP Policy may also take account of the financial forecast in the authority's medium / long term financial plan in determining what is prudent MRP in the circumstances.
- 5.8. The majority of the MRP which the Council sets aside is done so currently using Option 3 in the guidance and using a straight-line basis over the estimated useful life of the asset. Option 3 of the Guidance also includes for an annuity option.
- 5.9. Under the Annuity Method, rather than setting aside MRP on an equal instalment basis it operates similar to a repayment mortgage where the principal element of the repayment increases over the life of the loan. Therefore under this method MRP would start low then increase over the time.
- 5.10. This method is now being increasingly applied by a number of authorities and The Chartered Institute of Public Finance and Accountancy (CIPFA) puts forward the following reasoning for using the annuity method in 'The Practitioner's Guide to Capital Finance in Local Government' (2019) which states:

- ➤ The annuity method provides a fairer charge than equal instalments as it takes account of the time value of money, whereby paying £100 in 10 years' time is less of a burden than paying £100 now.
- ➤ The schedule of charges produced by the annuity method thus results in a consistent charge over an asset's life, considering the real value of the amounts when they fall due.
- The annuity method would then be a prudent basis for providing for assets that provided a steady flow of benefits over their useful life.
- 5.11. A key question when considering this aspect is also whether it is prudent financial management for taxpayers now to bear too high a cost of a debt liability where the benefits of those assets will be consumed over a longer period. Analysis of the long-term borrowing undertaken by the Council and the types of assets it has acquired or generated also indicate that the benefits from the assets will increase over time which supports the view that the annuity approach is appropriate for the Council.
- 5.12. Significant levels of the Council's CFR relate to assets where the benefits from the assets will increase over time, for example:
 - Acquisition of commercial property where rental income has scope to grow at future rent reviews.
 - ➤ Introduction of LED street lighting which will help mitigate against increasing energy costs in future years.
 - Refurbishment of the Council's leisure centres which will provide the opportunity to increase participation and provide ongoing health benefits and positive impacts on other council services.
- 5.13. The current MRP policy includes for MRP to be charged to the revenue budget over a 50-year period for supported borrowing or the estimated life of the asset created for unsupported borrowing. Based on this policy MRP repayments will need to be made until 2070 to repay the current level of debt. An alternative is to take a weighted average asset life, which based on the assets created equates to an average life of 38 years. If applied this would mean that the Council would be able to make its debt repayment provisions 10 years earlier, although these repayments would be weighted to later years and aligned with the profile of benefits to be derived from the assets.
- 5.14. Therefore, taking the factors above into consideration, the Director of Finance and Systems is satisfied that the annuity approach based on a repayment period of 38 years for both supported and unsupported borrowing would constitute a reasonable approach and mean a prudent level of MRP was made.
- 5.15. The MRP Policy will continue to be reviewed annually to make sure the approach is prudent and that it is appropriate based on the condition and profile of benefits being derived from the assets.

Proposed Change to the Policy

- 5.16. It is therefore proposed that the Council switch from an approach of setting aside MRP for both supported and unsupported (prudential) borrowing on an equal instalment basis to an annuity basis, whereby MRP provision starts low then rises in later years. This is a similar principle to how the principal amounts increase under a repayment mortgage.
- 5.17. The financial implications of this are shown in the table below:

Level of MRP Charges	Years 1 - 10 £m	Years 11 - 20 £m	Years 21- 30 £m	Years 31- 40 £m	Years 41- 50 £m	Total £m
Current Policy	81	73	66	40	12	272
Proposed Policy	45	66	97	64		272
Additional/(Reduced) Cost	(36)	(7)	31	24	(12)	0

- 5.18. At the end of November 2021 the DLUHC published a consultation document on proposed changes to the Minimum Revenue Provision (MRP) concerning the application of future potential capital receipts instead of setting aside annual MRP on any Council investment asset or capital loan which it may hold. This consultation has now concluded, with changes to be made to ensure that Local Authorities make adequate MRP payments in regard to property acquisitions. The updated regulations will not apply to capital loans, which Local Authorities can continue not to apply MRP to if they consider it prudent.
- 5.19. The Council is requested to approve the updated MRP Statement as detailed at Appendix 2.

6. Investment Strategy

- 6.1 In accordance with both DLUHC and CIPFA guidelines, the term 'investments' now reflects both financial and non-financial investments. This report deals solely with financial investments, (as managed by the in-house treasury management team). Non-financial investments, essentially the Council's Strategic Investment programme, are covered in the Capital Strategy, (a separate report).
- 6.2 When the Council's in-house treasury management team places an investment, it does so with regard to current legislation and guidance as highlighted below but also with regards to the outlook for short-term interest rates.
 - DLUHC's Guidance on Local Government Investments ("the Guidance")
 - CIPFA Treasury Management in Public Services Code of Practice and Guidance Notes 2021 ("the Code")
- 6.3 On each occasion when the Council's in-house treasury management team places an investment it continues to ensure that the primary principle will be as that followed in previous years of **SLY**, **S**ecurity of funds first, **L**iquidity second followed by **Y**ield.
- 6.4 Whilst the active use of Ethical investments is a topic of increasing interest to both members and officers, investment guidance, both statutory and from CIPFA, clearly states that all investing must follow the SLY principles with all ethical issues taking a secondary role. The Council's in-house treasury management team will continue to follow this principle whilst monitoring the market in order to be able to take advantage of any new investment product which supports this aspect providing it complies with the current investment credit criteria.
- 6.5 The Council will aim to achieve the maximum return (yield) on its investments appropriate with proper levels of security and liquidity in line with the Council's risk

- appetite. In order to safeguard its funds the Council's in-house treasury management team will continue its approach of not undertaking any investment without thoroughly understanding the product together with associated risks or in any institution which is paying considerably over and above market levels.
- 6.6 Funds making up the Council's investments derive from monies received in advance of spend requirement and from the balances and reserves which it holds. Whilst greater returns are usually obtainable by investing for longer periods, most cash balances are required to manage the movements of the Council's day to day cash flows. Cash not required for immediate use may be invested for longer periods of time, however before doing so careful assessment to the value to be obtained from this is undertaken.
- 6.7 Guidance issued by both the DLUHC and CIPFA as identified at paragraph 6.2 places a high priority on the management of risk and whilst this will never completely be eliminated, it can be minimised. The Director of Finance and Systems will maintain a counterparty list with the assistance of LG specifying which institutions it can place funds with. By only placing funds with those institutions which appear on this list it reduces the risk of an institution defaulting, enables diversification and avoids concentration risk. The key credit ratings used to monitor institutions are the short term and long-term ratings.
- 6.8 The Council will use UK institutions, including banks, building societies and local authorities together with banks located in a country which has a minimum Sovereign Long term credit rating of AA-. As well as detailing the criteria institutions must meet to enable them to be included onto the Council's approved lending list, within their respective category, Appendix 2 also specifies both the maximum value and duration funds can be placed at any one time.
- 6.9 Credit rating information is supplied by LG, the Council's treasury advisors, on all active counterparties that comply with the criteria above. Any rating changes, rating Watches (notification of a likely change), rating Outlooks (notification of the longer-term bias outside the central rating view) are provided to officers immediately after they occur and this information is considered before dealing. For instance, a negative rating Watch applying to an institution at the minimum Council criteria will be suspended from use, with all others being reviewed in light of market conditions.
- 6.10 This approach uses real time credit rating information provided by LG and enables an institution, should they meet or no longer meet the minimum credit criteria required to be immediately included on to or removed off the approved list.
- 6.11 A full explanation of the credit ratings determining the institutions which the Council will use can be found at Appendix 3.
- 6.12 The Council's in-house treasury management team recognises ratings should not be the sole basis of determining the quality of an institution. It is important to continually assess and monitor institutions both on the economic and political environments in which they operate together with information that reflects the opinion of the markets. To achieve this, the Council will, with LG, monitor market pricing on additional factors such as "credit default swaps" (CDS) and overlay this information on top of the credit ratings. This additional market information is detailed for members' reference at Appendix 3.
- 6.13 Members are asked to approve this base criteria, however the Director of Finance and Systems may temporarily restrict further investment activity to those institutions considered of higher credit quality than the minimum criteria set out for approval should any exceptional market conditions be encountered.

- 6.14 Investments will continue to be placed as follows;
 - Short-term cash required to meet known cash flow outgoings in the next month, plus a contingency to cover any unexpected transaction over the same period with bank notice accounts and money market funds being the main methods used for this purpose.
 - Medium-term cash required to manage the annual seasonal cash flow cycle covering the next 12 months and will generally be in the form of fixed term deposits and ultra-short dated bond funds.
 - Long-term cash not required to meet any immediate cash flow requirements and can be used primarily to generate investment income by using fixed or structured term deposits, certificates of deposits, government bonds or the Local Authority Property Investment fund.
- 6.15 Investment instruments identified for use in the financial year together with institution limits are detailed for members reference in Appendix 3. The use of longer term instruments (greater than one year from inception to repayment) falls in the Non-specified investment category and these will only be used where the Council's liquidity requirements are safeguarded and be limited to the Prudential Indicator which is also detailed at Appendix 2.
- 6.16 The level of the Council's investments together with the average interest rate, as at 31 December 2022, is provided for reference at paragraph 2.1
- 6.17 The Council is requested to approve the;
 - adoption of the above Investment strategy and
 - minimum criteria for providing a list of high quality investment institutions, instruments and limits to be applied as set out at Appendix 2.

7. Investment Risk Benchmarking

- 7.1 The CIPFA Code of Practice and DLUHC Investment Guidance require that appropriate security and liquidity benchmarks are considered and reported to members annually and details of these are provided below with more detail concerning the security benchmark being provided in Appendix 5.
- 7.2 Benchmarks are simple guides (not limits) to maximum risk for use with cash deposits and so may be breached from time to time, depending on movements in interest rates and institution criteria. The purpose of the benchmark is to assist officers to monitor the current and trend position and amend the operational strategy to manage risk as conditions change. For reference the benchmarks proposed are;
 - Security Each individual year the security benchmark is:

1 year investments	2 year investments	3 year investments
0.05%	0.04%	0.09%

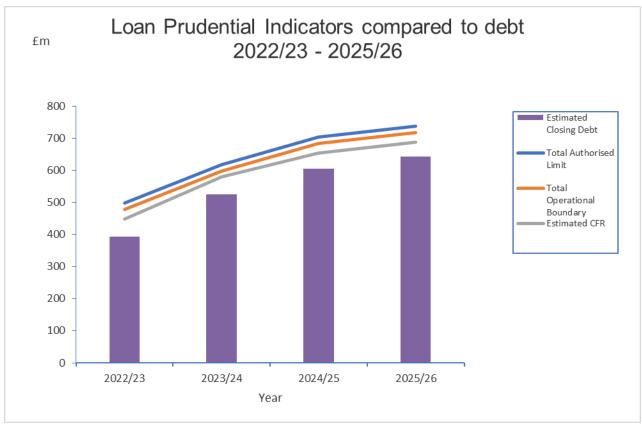
Note - This benchmark is an average risk of default measure and would not constitute an expectation of loss against a particular investment. At the end of November 2022 the Council's default rate of its investments placed was 0.01% which is 0.041% below the 1 year benchmark of 0.05%.

• Liquidity - The current CIPFA Treasury Management Code of Practice defines this as "having adequate, though not excessive cash resources, borrowing arrangements, overdrafts or standby facilities to enable at all times to have the level of funds available which are necessary for the achievement of its business / service objectives".

- -Weighted Average Life (WAL) benchmark for 2022/23 is set at 6 months, with a maximum of 3 years for cash time deposits;
- -Liquid short term deposits at least £5m is available within a week's notice.
- Yield Previously the Council aimed to achieve a return on its investments of greater than the 7 day London Interbank Deposit (LIBID) rate without sacrificing any security aspects. This rate was a daily average of what banks say they would charge to lend to one another. The Financial Conduct Authority (FCA) announced in July 2017 that it was to look at replacing this rate together with several other rates as they had become unreliable. With effect from the close of business on 31st December 2021, LIBID ceased to exist and was replaced by Sterling Overnight Index Average (SONIA). As a consequence of this the Council have adopted the 1 month SONIA rate as its replacement benchmark which is based on previous day's actual transactions and administered by the Bank of England.

8. Prudential Indicators

- 8.1 A number of prudential indicators have been devised for the treasury management process and these have been prepared to assist managing risk and reduce the impact of an adverse movement in interest rate. These indicators have been set at levels which do not restrict day to day activities whilst at the same time ensure the Council's capital expenditure plans are prudent, affordable and sustainable.
- 8.2 The graph below shows how 2 of these prudential indicators (Authorised Limit and Operational Boundary) relate to forecast levels of debt.



8.3 Members are requested to approve the full set of Prudential Indicators for the Council's treasury management activities as detailed at Appendix 2.

9. Related Treasury Issues

- 9.1 Greater Manchester Pension Fund (GMPF). During April 2020, the Council together with several other Greater Manchester councils, paid over to the GMPF a discounted advance equivalent to 3 years of employer pension contributions in order to take advantage of GMPF's wider investment powers. This initial payment will have run its course by 31st March 2023. The Council will not be making a similar upfront payment for next period due to the current market conditions making such a payment less favourable.
- 9.2 Asset Investment Strategy. During 2017/18 the Council introduced a programme to acquire suitable assets which will deliver significant regeneration benefits for the area and increase the Council's income generating capacity thereby enabling it to maintain the provision of services in future years.
- 9.3 Whilst investments under Asset Investment Strategy are made to support policy related activities and are therefore considered outside the treasury management function, their implementation will have an impact on the Council's cash flow. All such investments are also considered on each occasion in accordance with the principles set out in paragraphs 6.2 and 6.3 above.
- 9.4 International Financial Reporting Standards 9 (IFRS9). This was introduced to enable a reader of the Council's accounts to fully assess the worth and risk of its financial instruments with any potential losses or profits being taken to the accounts in full in the year they occur. Whilst IFRS 9 is primarily a reclassification not a re-valuation exercise, its introduction has not had any major impact for the Council to date. Currently there is one investment which is affected by this re-classification which is placed with the pooled Church Commissioners Local Authority in its Property fund. To mitigate against revaluation losses or gains impacting on the Council's General Fund, DLUHC issued an override which has been extended to 31 March 2025 enabling local authorities' time to either arrange for a planned exit or for potential surpluses to be placed into an unusable reserve and applied in those years when a downward revaluation occurs.

Whilst this investment generates a return of approximately 4.25% to 4.75% per annum the Council's in-house team will;

- continue to monitor both the monthly valuations received for this investment and the quarterly market forecasts produced to ensure that any potential losses in valuation are kept to a minimum and
- consider setting aside a proportion of the annual interest received into a reserve for use to smooth out any potential losses.
- 9.5 In September 2021, CIPFA released the second proposed set of changes to the current version of the Treasury Management Code (previously updated in 2017) to all local authorities for consultation and in December 2021 the outcome of this exercise was released in the form of the publication of a revised and updated Code.

For reference the main updates in the revised code for implementation in 2023/24 are as follows:

- a requirement for the Council to adopt a new debt liability benchmark treasury indicator to support the financing risk management of the capital financing requirement, found in Appendix 2.
- clarification on what CIPFA expects a local authority to borrow for and what they do not view as appropriate, i.e. Local Authorities must not borrow to invest

- for the primary pupose of financial return. This requirement is stipulated in the Asset Investment Strategy
- ensure that any long term treasury investment is supported by a business model. All long term treasury investments are made using a model which is based on the policy which priorties Security, Liquidity and Yield
- a requirement to effectively manage liquidity and longer term cash flow requirements. The Council's cashflow is managed as set out in 6.14. Cashflow forecasts are updated on a daily basis and are reported to the Director of Finance and Systems on a regular basis. Longer term cashflow requirements are considered against the requirements identified in the Capital Programme and Asset Investment Strategy.
- a knowledge and skills register for individuals involved in the treasury management function to be maintained proportionate to the size and complexity of the treasury management. See paragraph 1.15 for an update.

complexity of the treasury management. Oce paragraph 1.1010

- 9.6 In addition to the changes stated above, CIPFA have also made changes to its Prudential Code for Capital Finance, similarly published, after consultation, in December 2021. For reference the main updates in the revised code are as follows:
 - the provisions in the code, which present the approach to borrowing in advance of need in order to profit from additional sums borrowed, have been strengthened.
 The relevant parts of the code have augmented to be clear that borrowing for debtfor-yield investment is not permissible under the Prudential Code,
 - proportionality has been included as an objective in the Prudential Code. New provisions have been added so that an authority incorporates an assessment of risk to levels of resources used for capital purposes,
 - Heritage Assets are to be included in the Local Authority's Capital Financing Requirement (CFR) calculations.
 - a new requirement has been added so that capital strategies are required to report investments under the following headings: service, treasury management and commercial investments.
 - Local Authorities will be required to monitor and report against all forward looking prudential indicators on at least a quarterly basis.
 - Authorities which have an expected need to borrow should review options for exiting their financial investments for commercial purposes in their annual treasury management or investment strategies. The options should include using the sale proceeds to repay debt or reduce new borrowing requirements.
 - Local Authorities will need to monitor and report on a new Prudential Indicator which reviews net income from commercial and service investments as a percentage of the Authority's net revenue stream.

10. Recommendations

That Accounts & Audit Committee be requested to note and recommend the report to Executive.

That Executive notes the report and recommends that Council approves;

- the Treasury Management Strategy 2023/24 2025/26 including the:
- policy on debt strategy as set out in section 4;
- the updated Minimum Revenue Provision policy as set out in section 5;
- Investment Strategy as set out in section 6;

 Prudential Indicators and limits including the Authorised Limit (as required by section 3(1) of the Local Government Act 2003), Operational Boundary, Minimum Revenue Provision Statement and Investment criteria as detailed in Appendix 3.

Other Options

This report is a mandatory report which has been produced in order to comply with Financial Procedure Rules and relevant legislation. The DLUHC Guidance and CIPFA Code do not prescribe any particular treasury management strategy for Councils to adopt and there are an unlimited number of other options that the Council could consider as part of its treasury management activities. This report however outlines a clear and practical approach with an appropriate balance between risk management and cost effectiveness and is recommended by the Director of Finance and Systems.

Consultation

There are no applicable consultation requirements in respect of this report. Advice has been obtained from Link Group, the Council's external advisors.

Reasons for Recommendation

The Financial Procedure Rules, incorporating the requirements of the CIPFA Treasury Management Code of Practice requires that the annual strategy report is provided to the Council as an essential control over treasury management activities. In it the Council approves the parameters under which officers will operate. In addition The Local Government Act 2003 requires that the Council approves an annual borrowing limit (the Authorised Limit) and DLUHC Guidance an annual investment strategy (setting out the limits to investment activities) prior to the commencement of each financial year.

Key Decision

This will be a key decision likely to be taken in: February 2023

This is a key decision currently on the Forward Plan: Yes

Finance Officer Clearance DM

Legal Officer Clearance

Corporate Director's Signature GB

STATUTORY FRAMEWORK

Local Government Act 2003

In accordance with the Local Government Act 2003 (and supporting regulations and guidance) each Council must before the commencement of each financial year, produce a report fulfilling three key requirements as stipulated below;

- The debt strategy in accordance with the CIPFA Code of Practice on Treasury Management (section 4);
- The investment strategy in accordance with the DLUHC investment guidance (section 6);
- The reporting of the prudential indicators as required by the CIPFA Prudential Code for Capital Finance in Local Authorities (Appendix 3).

CIPFA Code of Practice

The Council's treasury activities are strictly regulated by statutory requirements in conjunction with a professional code of practice (the CIPFA Treasury Management Code of Practice). These Codes are revised from time to time and the Council complies with any revisions.

ELEMENTS FOR COUNCIL APPROVAL

(Including Prudential and Treasury Indicators, Minimum Revenue Provision & Investment Criteria)

In accordance with the current DLUHC Guidance, CIPFA Treasury Management Code of Practice, each council is required to set before the commencement of each financial year Treasury Management Prudential Indicators and limits, a Minimum Revenue Provision Statement and Investment criteria.

The Accounts and Audit Committee and Executive are requested to recommend that Council approve these for the period 2023/24 – 2025/26 as detailed below. Upon recommendation, Council is required to approve the prudential indicators and limits affecting treasury management performance for this period.

TREASURY PRUDENTIAL INDICATORS AND LIMITS -

In accordance with the current CIPFA Prudential code, the Council is required to produce prudential indicators and limits reflecting the projected capital activity regarding its capital investment programme. These have an impact on the Council's treasury management activities and are monitored on a regular basis with any breaches being reported to Council at the earliest opportunity.

Authorised Limit for External debt	2022/23 estimate	2023/24 estimate	2024/25 estimate	2025/26 estimate
debt	£m	£m	£m	£m
General Capital Programme	220.0	240.0	250.0	260.0
Strategic Investment programme	275.0	375.0	450.0	475.0
Other Long Term Liabilities (PFI)	3.8	3.4	3.0	2.6
Total	498.8	618.4	703.0	737.6

Authorised Limit for External debt - This is a key prudential indicator and represents a control on the maximum level of external debt that the Council will require for all known potential requirements. It includes headroom to cover the risk of short-term cash flow variations that could lead to temporary borrowing and any potential effects arising from bringing "off balance sheet" leased assets onto the balance sheet in compliance with IFRS 16. This statutory limit as determined under section 3(1) of the Local Government Act 2003 needs to be approved by Council prior to the commencement of each financial year.

Operational Boundary for External debt	2022/23 estimate	2023/24 estimate	2024/25 estimate	2025/26 estimate
	£m	£m	£m	£m
General Capital Programme	200.0	220.0	230.0	240.0
Strategic Investment programme	275.0	375.0	450.0	475.0
Other long term Liabilities (PFI)	3.8	3.4	3.0	2.6
Total	478.8	598.4	683.0	717.6

Operational boundary for External Debt- calculated on a similar basis as the authorised limit but represents the likely level of external debt that may be reached during the course of the year and is not a limit.

Upper limit for Principal sums invested over 1 Year	2022/23 estimate £m	2023/24 estimate £m	2024/25 estimate £m	2025/26 estimate £m
Maximum limit	100.0	100.0	100.0	100.0
Current investments: Manchester Airport Shares as at 31 March 2022 * Church Commissioners Local	37.7	37.7	37.7	37.7
Authorities Property Investment Fund	5.0	5.0	5.0	5.0
Strategic Investments	12.0	12.0	12.0	12.0
Total Current Investments	54.7	54.7	54.7	54.7

^{*} Manchester airport shares are included for clarity and transparency purposes only as they are a non-treasury investment.

Upper Limit for sums invested for over 1 year – these limits are set with regard to the Council's liquidity requirements.

Upper Interest limits	2022/23 estimate £m	2023/24 estimate £m	2024/25 estimate £m	2025/26 estimate £m
Fixed interest rate exposure based on net debt	9.5	9.5	9.5	9.5
Variable interest rate exposure based on net debt	1.0	1.0	1.0	1.0

Upper Interest Limits – identifies the maximum limit of interest payable after deducting all investment interest for each category of interest rate fixing

Maturity structure of all external loan debt - 2023/24 to 2025/26	Lower limit %	Upper limit %
Under 12 months	0	40
12 months to 2 years	0	40
2 years to 5 years	0	40
5 years to 10 years	0	40
10 years to 20 years	0	40
20 years to 30 years	0	40
30 years to 40 years	0	70
40 years and above	0	90

Maturity Structure of Borrowing – these gross limits are set to reduce the Council's exposure to large sums falling due for payment or refinancing and reflect the next date on which the lending bank can amend the interest rate for any Lender Option Borrower Option loans the Council currently has.

Gross Debt and the Capital Financing Requirement

The Council needs to ensure that its gross debt does not, except in the short term, exceed the total of the CFR in the preceding year plus the estimates of any additional CFR for 2023/24 and the following two financial years. This allows some

flexibility for limited early borrowing for future years but ensures that borrowing is not undertaken for revenue or speculative purposes.

The Director of Finance and Systems reports that the Council complied with this prudential indicator in the current year and does not envisage difficulties for the future. This view takes into account current commitments, existing plans, and the proposals in this budget report.

Liability Benchmark

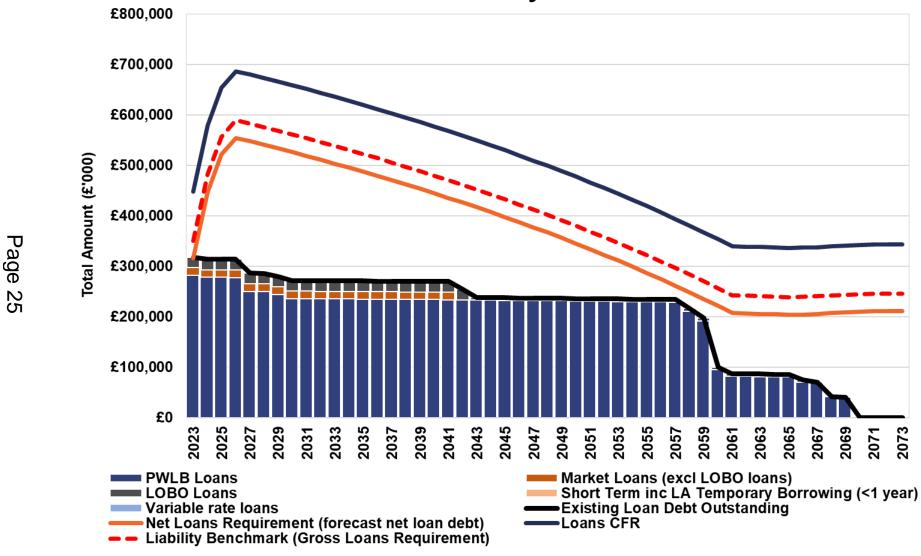
In the update to the Treasury Management Code made in December 2021, a requirement has been made for the Council to estimate and measure its liability benchmark. The liability benchmark is not a single measure but is presented as a chart of four balances as described below. A warning would be indicated if the Liability Benchmark (which is the Net Loans Requirement plus a notional buffer of £35m) exceeds the Loans CFR.

- Existing loan debt outstanding: the Council's existing loans which are still outstanding in future years.
- Loans CFR: calculated in accordance with the loans CFR definition in the Prudential Code, and projected into the future based on approved prudential borrowing and planned MRP taking account of approved prudential borrowing
- Net Loans Requirement: the Council's gross loan debt, less treasury management investments, at the last financial year end, projected into the future based on its approved prudential borrowing, planned MRP and any other forecast major cash flows
- Liability Benchmark (or Gross Loans Requirement) = Net loans requirement + short term liquidity allowance (a notional buffer of £35m)

The chart, below, shows that actual loans are less than the benchmark, which indicates a future borrowing requirement driven by spending with the capital strategy.

The chart below shows that the Liability Benchmark (forecast total external debt less investment) is less than the Loans Capital Financing Requirement.

Liability Benchmark



MINIMUM REVENUE PROVISION

In accordance with the current DLUHC Guidance, the Council shall determine an amount of minimum revenue provision that it considers to be prudent and submit to Council for approval an annual MRP Statement which sets out its policy.

The following MRP Statement has been updated and prepared in accordance with the Council's accounting procedures and is recommended for approval to be effective from 1st April 2022:

- Capital expenditure financed by Supported Borrowing: MRP will be calculated on the Asset Life Method (yup to 50 years), using an annuity calculation in accordance with DLUHC guidance;
- Capital expenditure financed by Prudential Borrowing: MRP will be based on either the estimated life of the assets once operational and charged on a straight line or annuity basis in accordance with DLUHC guidance;
- Strategic Asset Investment Strategy financed by Prudential Borrowing:
 Voluntary Revenue Provision (VRP) using the periods stipulated within the
 DLUHC Guidance of up to 50 years will be applied or annuity basis in
 accordance with DLUHC guidance. By adopting this approach it will enable
 the Council upon the sale of each asset, to either apply the capital receipt or
 use the VRP receipts to extinguish debt taken.
- PFI schemes and leases shown on the balance sheet: MRP will be based
 on the amount of the principal element within the annual unitary service
 payment and financed from the provision set-up to cover the final bullet
 payment. Capital receipts are to be used to replenish this provision to ensure
 any final bullet payment can still be made in 2028/29;
- Expenditure that does not create an asset: this is where the Council through
 the Strategic Asset Investment Strategy has made equity investment with Joint
 Venture companies with VRP being provided and calculated on a straight line
 basis for periods up to 50 years or annuity basis in accordance with DLUHC
 guidance;.
- Use of a Capitalisation Direction: Expenditure incurred in response to the issuance of a Capitalisation Direction by Central Government, MRP will be made over a period not exceeding 20 years, in accordance with the 2018 Guidance;
- Lending to a third party: In instances where the Council lends funds to a third party and in accordance with the guidelines issued (February 2018) by the Secretary of State, MRP is required to be provided over the useful life of the asset created. The Council in this instance will not follow the guidance but rather treat any advance as "Serviced debt" and therefore no MRP will be set-aside providing there is an agreed repayment date. Annually the Council will undertake a financial assessment of the third parties ability to repay the debt and where any adverse changes are perceived to be occurring then a provision will be created to cover any future potential financial losses.
- Equity MRP for the acquisition of share capital will be calculated on a straight line basis for a period up to 20 years or annuity basis in accordance with DLUHC guidance;. The Council will consider on a case by case basis the appropriateness of the application of this period against any equity investments it undertakes.

Counterparty Selection

• The Council will only use institutions which are located in the UK or from a country with a minimum Sovereign Long term credit rating of AA-. The individual credit criteria, is highlighted below and where credit ratings have been issued, both the Long and Short term rating from 2 of the 3 main agencies will need to meet the minimum required. The requirements shown below for categories 1 to 5 and 7 will be applied to both Specified and Nonspecified investments. Category 6 applies only to The Church Commissioners Local Authorities Property Investment fund.

The limits shown in the table below are set at a contingency level and operationally monies will be placed with a number of institutions with a maximum 20% of the portfolio being placed with any one institution at the time each investment is made. This situation will be monitored during the course of the year with any corrective action being undertaken at the first opportunity without any financial penalty being incurred.

mourrou.	Fitch (or equivalent) – Long Term	Maximum Group Limit	Maximum Time Limit
Category 1 –			
 UK & Non UK Banks (bank subsidiaries must have a parent guarantee in place), 	AA to AAA	£75m	3yrs
•UK Building Societies Institutions must also have an individual	A+ to AA-	£25m	1yr
minimum short term credit rating of – Fitch F1 or equivalent.	A- to A	£10m	1yr
Category 2 – UK Building Societies which are unrated or do not meet the minimum ratings as per Category 1 with assets in excess of;			
•£5bln+,	-	£5m	1yr
•£2.5bln - £4.99bln	-	£3m	1yr
Category 3 – UK Banks part nationalised - Royal Bank of Scotland. This bank or its subsidiaries can be included provided it continues to be part nationalised or meets the ratings in category1 above.	-	£20m	1yr
Category 4 – The Council's own banker for transactional purposes if the bank falls below the above criteria.	-	n/a	1day
Cont.	Fitch (or equivalent) – Long Term	Maximum Group Limit	Maximum Time Limit
Category 5 –			
 Pooled Investment Vehicles: Money Market Funds (per fund) Ultra-Short Dated Bond Funds(per fund) 	AAA AA	£20m £15m	3yrs 3yrs
 Social & Ethical funds (per fund) UK Government (including treasury 	-	£5m	10yrs
Page 27			

bills, gilts and the DMO)Local Authorities (per authority)Supranational Institutions	-	£20m £10m	3yrs 3yrs
·	-	£20m	1yrs
Category 6 – • Local Authority Property Investment fund	-	£10m	10yrs
Category 7 – • Support for the Strategic Asset Investment Programme	-	£50m	5yrs

Specified and Non Specified Investments – (no changes)

In accordance with the current Code of Practice, the Council is required to set criteria which identify its investments between Specified and Non Specified investments and these are classified as follows;

- Specified investments are high security and liquid investments with a
 maturity of no more than a year or those which could be for a longer period but
 where the Council has the right to be repaid within one year if it wishes. These
 are considered low risk assets where the possibility of loss of principal or
 investment income is small.
- Non specified investments are any other type of investment not defined as specified above. Once an investment is classed as non-specified, it remains non-specified all the way through to maturity i.e. an 18 month deposit would still be non-specified even if it has only 11 months left until maturity. A maximum of £100m is permitted to be held in this classification as detailed on page 21, Prudential Indicator Upper limit for sums invested over one year.

Instruments & Maximum period

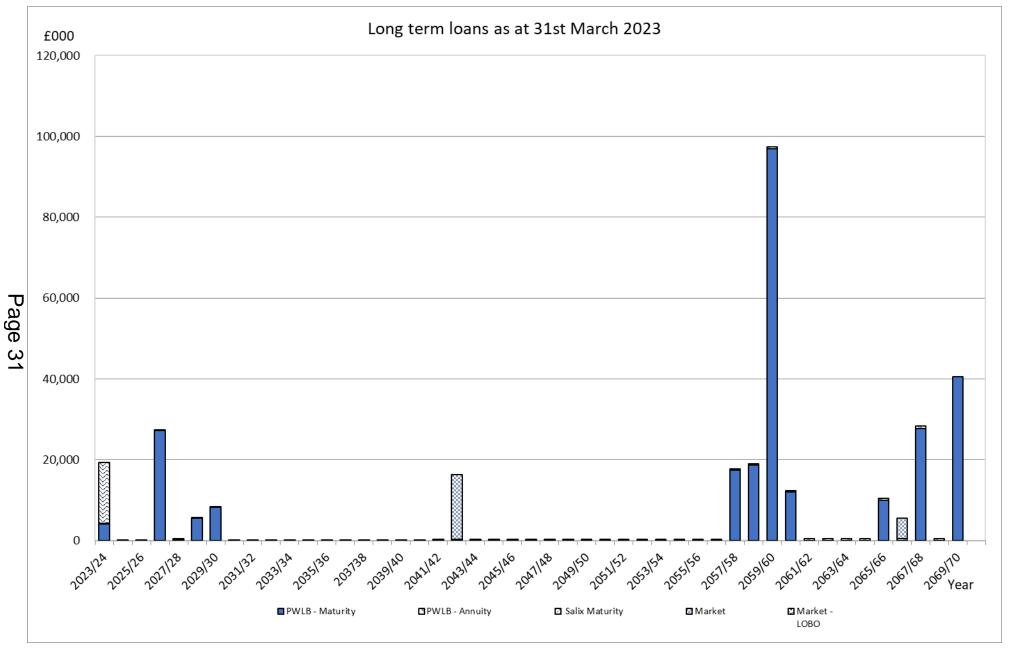
All Investments undertaken will be in Sterling and placed in any of the following instruments: Term Deposits, Money Market Funds, Ultra Short Dated Bond Funds, Treasury Bills, Bonds, Gilts or Certificates of Deposits unless otherwise stated below;

Specified Investments	Maximum Maturity
The UK Government including Local Authorities and Debt Management Office.	1 Year
Supranational bonds of less than one year duration (e.g. International Monetary Fund)	1 Year
Pooled investment vehicles such as money market funds (including the revised categories of Low Volatility Net Asset value and variable Net Asset Value funds) Social & Ethical funds and low volatility bond funds.	1 Year
Specified Investmentscont.	Maximum
	Maturity
An institution that has been awarded a high short term credit rating (minimum F1 or equivalent) by a credit rating agency, such as a bank or building society.	1 Year
rating (minimum F1 or equivalent) by a credit rating agency,	•

Page 28

defined as an international financial institution having as one of its objects economic development, either generally or in any region of the world (e.g. World Bank).	
The security of principal and interest on maturity is on a par with the Government and these bonds usually provide returns above equivalent gilt edged securities. The value of the bond may rise or fall and losses may accrue if the bond is sold prematurely.	
Gilt edged securities. These are Government bonds and provide the highest security of interest and principal. The value of the bond may rise or fall before maturity and losses may accrue if the bond is sold before maturity.	3 Years
The Council's own bank if it fails to meet the basic credit criteria with balances being kept to a minimum.	1 Day
UK Banks which have significant Government holdings	1 Year
Any bank or building society which meets the minimum long term credit criteria for Category 1 institutions detailed on page 23 with a maturity of greater than one year (including forward deals in excess of 1 year from inception to repayment).	3 Years
Building societies The operation of some building societies does not require a credit rating, although in every other respect the security of the society would match similarly sized societies with ratings. The Council may use such building societies which have a minimum asset size of £2.5bln but will restrict these type of investments as shown for Category 2 institutions on page 23.	1 Year
The UK Government including Local Authorities and Debt Management Office.	3 Years
Pooled investment vehicles such as money market funds (including the revised categories of Low Volatility Net Asset value and variable Net Asset Value funds) Social & Ethical funds and low volatility bond funds.	10 Years
Share capital or loan capital in a body corporate – The use of these instruments will be deemed to be capital expenditure, and as such will be an application (spending) of capital resources. It is envisaged this facility will apply to the Manchester Airport share-holding which the Council holds at a historical value of £37.7m as reported in the 2020/21 Statement of Accounts.	Unspecified
Manchester Airport Group – This is in response to the restructuring of the airports existing debt and is included for clarity and transparency purposes only.	Term of loans
Non-Specified Investments cont.	Maximum Maturity
Church Commissioners Local Authorities Property Investment Fund - This fund is aimed solely for use by public sector organisations wishing to invest in the property market	10 Years
whilst at the same time generating a favourable rate of return.	

accordance with the CIPFA Prudential Code.	



INVESTMENT CREDIT AND INSTITUTION RISK MANAGEMENT

Monitoring of investment counterparties - The Council receives credit rating advice from Link Group and when ratings change this information is checked promptly to ensure institutions affected comply with the Council's criteria. On the occasion a rating may be downgraded when an investment has already been made, the criteria used are such that this should not affect the full receipt of the principal and interest. Any institution failing to meet the criteria, or those on the minimum criteria placed on negative credit watch, will be removed from the list immediately and if required new institutions which meet the criteria will be added.

		Credit Rating Agency		
Classification	Description	Fitch (Minimum)	Moody's (Minimum)	Standard & Poors (Minimum)
Short Term	Ensures that an institution is able to meet its financial obligations within 1 Year	F1 (Range F1+ , F2 A to D)	P1 (Range P1 to P3)	A1 (Range A-1 , to C)
Long Term	Ensures that an institution is able to meet its financial obligations greater than 1 Year	(Range AAA	A3 (Range AAA to C)	A- (Range AAA to CC)

The Council's list of Investment institutions is prepared primarily using credit rating information with full regard also being given to other sources of available information concerning credit quality. The information below will continue to be considered when undertaking investments;

- Credit default swaps CDS were first created in 1997 and are a financial instrument for swapping the risk of debt default. Essentially the owner of the debt would enter into an agreement with a third party who would receive a payment in return for protection against a particular credit event – such as default. Whilst absolute prices can be unreliable, trends in CDS spreads do give an indicator of relative confidence about credit risk.
- Equity prices like CDS prices, equities are sensitive to a wide array of factors and a decline in share price may not necessarily signal that the institution in question is in difficulty.
- Interest rates being paid If an institution is offering an interest rate which is considerably out of line with the rest of the market this could indicate that the investment is likely to carry a high risk.
- Information provided by management advisors this may include some information detailed above together with weekly investment market updates.
- Market & Financial Press information information obtained from the money market brokers used by the Council in respect of interest rates & institutions will also be considered.

No investment will be made with an institution if there are substantive doubts about its credit quality, even though it may meet the credit rating criteria.

In order to further safeguard the Council's investments and in addition to the information shown at Appendix 3, due care will be taken to consider country, group and sector exposure as follows;

- Country this will be chosen by the credit rating of the Sovereign state as shown at Appendix 3 and no more than 40% of the Council's total investments will be directly placed with non-UK counterparties at any time;
- Group this will apply where a number of financial institutions are under one ownership (e.g. Royal Bank of Scotland / Nat West) and the Group limit will be the same as the individual limit for any one institution within that group;
- **Sector** limits will be monitored regularly for appropriateness.

Investment Risk benchmarking

Security benchmarks are central to the approved treasury strategy through the institution selection criteria and proposed benchmarks for these are set out below.

A method to benchmark security risk is to assess the historic level of default against the minimum criteria used in the Council's investment strategy. The table below shows the latest average defaults for differing periods of investment grade products for each of Fitch, Moody's and Standard and Poors long term rating category over the period 1981 to 2020. The Council can generally place investments up to a maximum period of 3 years and for this purpose will only use high rated institutions in order to ensure any potential risk in the form of defaults are kept to a minimum. Investments placed over 1 year but up to 3 years are placed with higher rated institutions in order to ensure that any potential risk of default as highlighted in the table below is kept to a minimum.

Long term rating	Average 1 yr	Average 2 yr	Average 3 yr	Average 4 yr	Average 5 yr
	default	default	default	default	default
AAA	0.04%	0.09%	0.17%	0.25%	0.34%
AA	0.02%	0.04%	0.09%	0.16%	0.23%
Α	0.05%	0.14%	0.25%	0.37%	0.52%
BBB	0.13%	0.36%	0.63%	0.96%	1.30%
BB	0.62%	1.77%	3.05%	4.32%	5.52%
В	2.73%	6.69%	10.34%	13.32%	15.71%
CCC	19.10%	27.28%	32.05%	35.55%	38.34%

The Council's minimum long term rating criteria is currently "A-", meaning the average expectation of default for a one year investment in an institution with a "A-" long term rating would be 0.05% of the total investment (e.g. for a £1m investment the average loss would be £500). This is only an average as any specific institution loss is likely to be higher.

NON-TREASURY INVESTMENT ACTIVITIES

Details of the actual spend and commitments on the Council's non-treasury activities are outlined below:

Description	£m	Purpose
General		
Manchester Airport Group	29.7	Regeneration – 3 Shareholder loans
Homestep	0.5	Regeneration – Capital loan monies advanced to assist first time buyers to acquire property within Trafford which remains in place
Town Centre	0.2	Regeneration – Capital loan monies advanced to assist businesses occupy empty high street units within Trafford.
Sub-total	30.4	
Asset Regeneration Schemes		
Sonova House - Warrington	12.2	
DSG - Preston	17.4	
The Grafton Centre - Altrincham	10.8	
Magistrates Courts - Sale	6.1	
The Fort - Wigan	13.9	
Sainsbury's Altrincham	25.6	
Former Sorting Office - Stretford	0.9	
CIS - Manchester	34.2	
Altrincham & Stretford Shopping Malls -		
Equity contribution	34.0	
Trafford / Bruntwood loan	34.0	
K Site Old Trafford -		
Equity contribution	12.3	
Trafford / Bruntwood loan	12.4	
Brown Street Hale	3.0	
Care homes	3.0	
Castle Irwell Salford Ph1 + Ph2	11.4	£20.5m of repayments received as at 31 st December 2022
Hale Library Site	4.6	
Network Space, Broadheath	21.5	
Sunlight House	27.0	
Various Development sites	1.2	
Sub-total	285.5	
TOTAL	315.9	